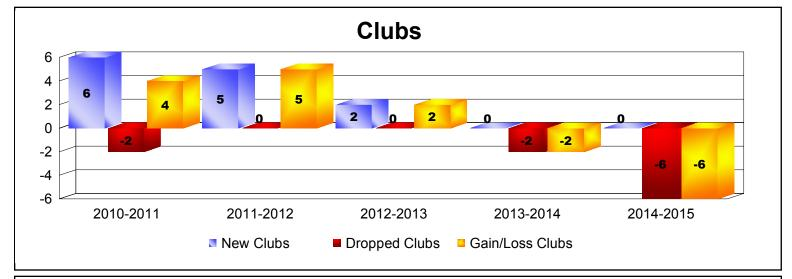
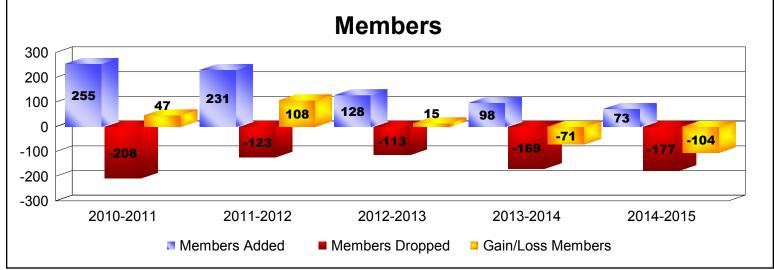
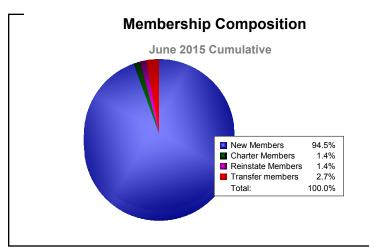
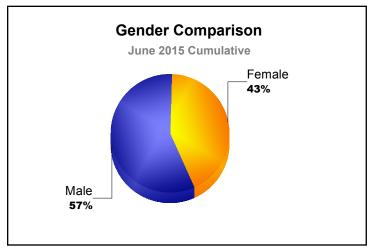
District 130 As of June 2015 Cumulative

Year	New Clubs	Dropped Clubs	Gain/ Loss Clubs	New Members	Charter Members	Reinstate Members	Transfer Members	Total Member Added	Total Members Dropped	Gain/ Loss Members
2010-2011	6	-2	4	93	136	26	0	255	-208	47
2011-2012	5	0	5	123	104	3	1	231	-123	108
2012-2013	2	0	2	75	41	12	0	128	-113	15
2013-2014	0	-2	-2	84	9	4	1	98	-169	-71
2014-2015	0	-6	-6	69	1	1	2	73	-177	-104
Average	3	-2	1	89	58	9	1	157	-158	-1









MBR0065 Page 1 of 1 7/23/2015 9:11:37AM